


PolarTEC[™] PT Series Thermoelectric Cooler

RECERCE

The PT4-12-F2-3030-TA-W6 is a porch-style thermoelectric cooler. The hot side ceramic has an extended edge, which allows for a strong lead attachment to accommodate the wiring of multiple thermoelectric coolers into an array. It has a maximum Qc of 33 Watts when $\Delta T = 0$ and a maximum ΔT of 70.5 °C at Qc = 0.

Features



- •
 - DC operation
- RoHS-compliant

1.181

[30.0

- **Applications**
- Cooling for Mobile Base Stations and Cell Towers • Thermal Management Solutions for Beverage Cooling Precise temperature control Reliable solid-state operation • **Cooling for Centrifuges** No sound or vibration Energy Storage Systems • 1 3 3 9 [34.0] (+) POSITIVE AWG 24 PVC STRANDED 6.0 [152] LENGTH (-) NEGATIVE

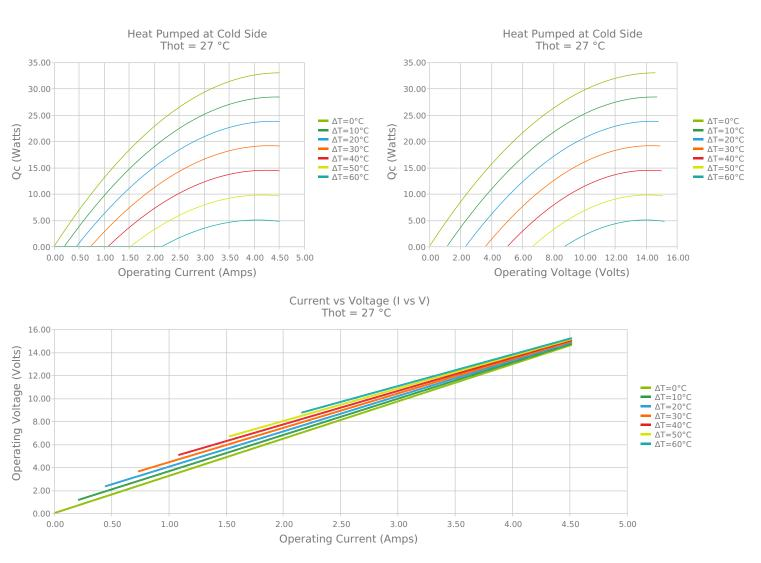
0.134 1.181 [3.4] [30.01 ŧ .

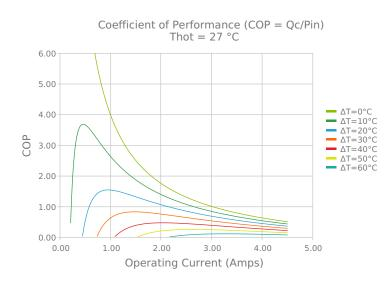
CERAMIC MATERIAL: AI2O3 SOLDER CONSTRUCTION: 138°C, BiSn

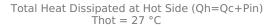
INCHES [MM]

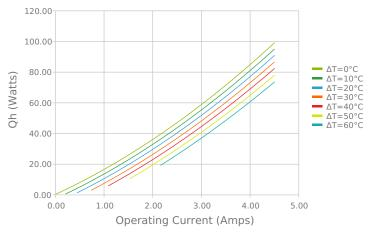
ELECTRICAL AND THERMAL PERFORMANCE

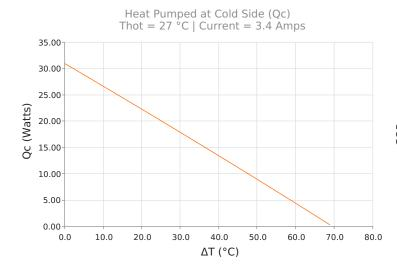
Maccourse

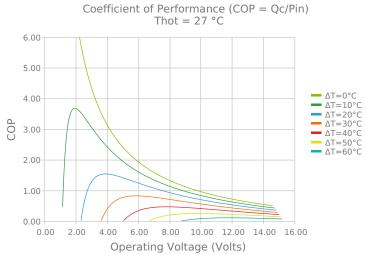




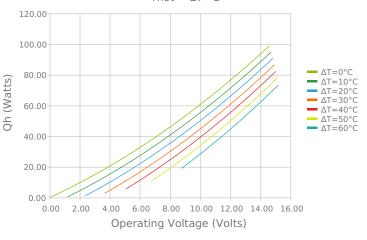




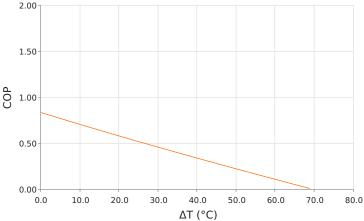




Total Heat Dissipated at Hot Side (Qh=Qc+Pin) Thot = 27 $^{\circ}C$



Coefficient of Performance (COP = Qc/Pin) Thot = $27 \degree C$ | Current = 3.4 Amps



SPECIFICATIONS*

Hot Side Temperature	27.0 °C	35.0 °C	50.0 °C
$Qcmax (\Delta T = 0)$	33.0 Watts	34.0 Watts	35.8 Watts
ΔTmax (Qc = 0)	70.5°C	73.5°C	78.8°C
lmax (I @ ΔTmax)	4.0 Amps	4.0 Amps	3.9 Amps
Vmax (V @ ΔTmax)	13.9 Volts	14.4 Volts	15.4 Volts
Module Resistance	3.24 Ohms	3.37 Ohms	3.62 Ohms
Max Operating Temperature	80 °C		
Weight	11.0 gram(s)		

* Specifications reflect thermoelectric coefficients updated March 2020

FINISHING OPTIONS

Suffix	Thickness	Flatness / Parallelism	Hot Face	Cold Face	Lead Length
TA	3.404 ±0.025 mm 0.134 ± 0.0010 in	0.025 mm / 0.025 mm 0.001 in / 0.001 in	Lapped	Lapped	152.4 mm 6.00 in

SEALING OPTIONS

Suffix	Sealant	Color	Temp Range	Description	
	None			No sealing specified	

NOTES

- 1. Max operating temperature: 80°C
- 2. Do not exceed Imax or Vmax when operating module
- 3. Reference assembly guidelines for recommended installation

Any information furnished by Laird and its agents, whether in specifications, data sheets, product catalogues or otherwise, is believed to be (but is not warranted as being) accurate and reliable, is provided for information only and does not form part of any contract with Laird. All specifications are subject to change without notice. Laird assumes no responsibility and disclaims all liability for losses or damages resulting from use of or reliance on this information. All Laird products are sold subject to the Laird Terms and Conditions of sale (including Laird's limited warranty) in effect from time to time, a copy of which will be furnished upon request.

© Copyright 2019-2021 Laird Thermal Systems, Inc. All rights reserved. Laird[™], the Laird Ring Logo, and Laird Thermal Systems[™] are trademarks or registered trademarks of Laird Limited or its subsidiaries.

PolarTEC[™] is a trademark of Laird Thermal Systems, Inc. All other marks are owned by their respective owners.

Date: 06/03/2021